TRUSTED BATTERY SOLUTIONS



















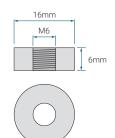


# PG-12V45 FR 12V 42.0 AH @ 20-hr. 12V 40.0 AH @ 10-hr.

**Rechargeable Sealed Lead Acid Battery** PG Series - Long Life

#### TERMINALS: (mm)

Threaded insert with T6: 6mm stud fastener



Torque: 3.9~5.4 Nxm

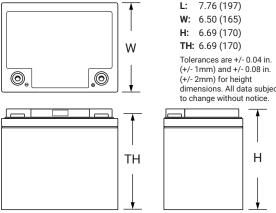
#### **FEATURES**

- · Absorbent Glass Mat (AGM) technology for superior performance & superb discharge characteristics
- Valve regulated, maintenance-free spill proof construction
- · Rugged vibration and impact resistant ABS case
- Power/volume ratio yielding excellent energy
- Thick plate design & gas recombination technology
- Design life up to 12 years in standby mode
- UL 94 V-0 Flame-retardant case and cover

#### **APPROVALS**

- Approved for transport by air. D.O.T., I.A.T.A., F.A.A. and C.A.B. certified
- UL 1989 Standard for Standby Batteries
- ISO9001:2015-Quality Management Systems
- IEC 60896-21/22 Stationary Lead-Acid Batteries
- EU 2023/1542 Compliant: European Battery Regulation

#### **DIMENSIONS: inch (mm)**



L: 7.76 (197) W: 6.50 (165) H: 6.69 (170) TH: 6.69 (170)

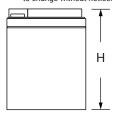
#### **GLOBAL HEADOUARTERS** (USA AND INTERNATIONAL EXCLUDING EMFA)

The Power-Sonic Corporation 365 Cabela Dr Suite 300, Reno, Nevada 89523

USA T: +1 619 661 2020

E: customer-service@power-sonic.com

dimensions. All data subject



**POWER-SONIC EMEA** (EMEA - EUROPE, MIDDLE EAST AND AFRICA)

Power-Sonic EMEA

Smitspol 4, 3861 RS, Nijkerk, Netherlands

T NL: + 31 33 7410 700 TUK: +44 1268 560 686 TFR: + 33 344 32 18 17

E: salesEMEA@power-sonic.com

#### PERFORMANCE SPECIFICATIONS

Nominal Voltage	12 volts (6 cells)
Nominal Capacity 20-hr. (2.10A to 10.80 volts) 10-hr. (4.00A to 10.820 volts) 5-hr. (7.00A to 9.60 volts) 1-hr. (25.50A to 9.60 volts)	42.00 AH 40.00 AH 35.00 AH 25.50 AH
Approximate Weight	31.97 lbs. (14.5 kg)
Internal Resistance (approx.)	9.0 milliohms
Max Short-Duration Discharge Current (5 Sec.)	400 amperes
Shelf Life	

PG series batteries may be stored for up to 6 months at 25 C (77F) and then a freshening charge is required. For higher temperatures the time interval will be shorter.

#### **Operating Temperature Range**

Charge -4°F (-20°C) to 104°F (40°C) 5°F (-15°C) to 122°F (50°C) Discharge

Case ABS Plastic Rated to UL 94 V-0

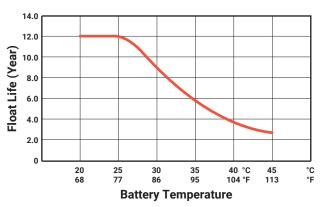
PSC-124000ACX **Power Sonic Chargers** 



## PG-12V45 FR 12V 42.0 AH @ 20-hr. 12V 40.0 AH @ 10-hr.

**Rechargeable Sealed Lead Acid Battery** PG Series - Long Life

#### FLOAT LIFE IN YEARS VS. TEMPERATURE



### **CHARGING**

Cycle Applications: Apply constant voltage charge at 2.35VPC to 2.45VPC (14.1 to 14.7 volts for 12V Monobloc) at 20°C. The initial charging current should be set at less than C/5 Amps. Switch to float charge when the current falls to a 3% capacity rate to avoid overcharging.

Stand-By or "Float" Service: Apply constant voltage charge of 2.25VPC to 2.30VPC (13.5 to 13.8 volts for 12V Monobloc) at 20°C. When held at this voltage, the battery will seek its own current level and maintain itself in a fully charged condition.

Temperature Compensation: Charging voltage for both cyclic and stand-by applications should be regulated in relation to ambient temperature. As temperature rises, charging voltage should be reduced to prevent overcharge and increased as the temperature falls to avoid undercharge.

For further charging information, including temperature compensation factors, see the Power-Sonic Technical Manual.

#### **APPLICATIONS**

A whole range of applications including but not limited to:

- Fire and Security
- **Telecommunications**
- Utility
- Solar

- Emergency Lighting
- Wind
- UPS

#### **GLOBAL HEADOUARTERS** (USA AND INTERNATIONAL EXCLUDING EMEA)

The Power-Sonic Corporation 365 Cabela Dr Suite 300. Reno, Nevada 89523 USA

All data subject to change without notice, E&O.E

T: +1 619 661 2020

E: customer-service@power-sonic.com

### **POWER-SONIC EMEA** Power-Sonic EMEA

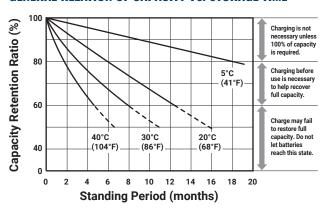
(EMEA - EUROPE, MIDDLE EAST AND AFRICA)

Smitspol 4, 3861 RS, Nijkerk, Netherlands

T NL: + 31 33 7410 700 TUK: +44 1268 560 686 TFR: + 33 344 32 18 17

E: salesEMEA@power-sonic.com

#### **GENERAL RELATION OF CAPACITY VS. STORAGE TIME**



### **CHARGERS**

Power Sonic offers a wide range of chargers suitable for batteries with a variety of capacities.

Please refer to our website for more information on our switch mode and transformer type chargers.

Please contact our technical department for advice if you have difficulty in locating a suitable charger.

#### **FURTHER INFORMATION**

Please refer to our website www.power-sonic.com for a complete range of useful downloads, such as product catalogs, material safety data sheets (MSDS), ISO certification, etc.

