





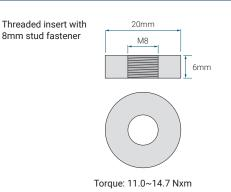


PG-2V500 FR 2V 530.0 AH @ 20-hr. 2V 500.0 AH @ 10-hr.

Rechargeable Sealed Lead Acid Batterv PG 2V - High Capacity Long Life Series

TERMINALS: (mm)

M8:



Ŀ

9.45 (240)

W: 6 88 (175)

Н

H: 13.80 (350) HT: 13.34 (339) Tolerances are +/- 0.04 in. (+/- 1mm) and +/- 0.08 in. (+/- 2mm) for height dimensions.

All data subject to change without notice.

POWER-SONIC EMEA

T NL: + 31 33 7410 700

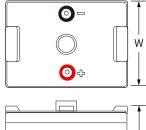
TUK: +44 1268 560 686

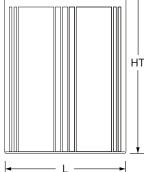
The Netherlands

Smitspol 4, 3861 RS Nijkerk,

(EMEA - EUROPE, MIDDLE EAST AND AFRICA)

DIMENSIONS: inch (mm)





GLOBAL HEADOUARTERS (USA AND INTERNATIONAL EXCLUDING EMEA)

Power-Sonic Corporation 365 Cabela Dr Suite 300, Reno, Nevada 89439 USA T: +1 775 824 6500

E: customer-service@power-sonic.com

T FR: + 33 344 32 18 17 E: salesEMEA@power-sonic.com

To ensure safe and efficient operation always refer to the latest edition of our Technical Manual, as published on our website. © 2018. Power-Sonic Corporation. All rights reserved. All trademarks are the property of their respective owners. All data subject to change without notice. E&0.E

FEATURES

- Absorbent Glass Mat (AGM) technology for superior performance
- Wide capacity range ideal for large capacity off-grid systems
- Superb high-rate discharge characteristics ensures reliable performance in UPS and telecom applications
- Proven valve regulated technology that guarantees safe operation without maintenance
- Rugged impact resistant Flame Retardant ABS case rated • to UL94:V-0)
- Thick plate design and efficient gas recombination . yield a design life of up to 16 years
- · Excellent recovery from over discharge situations

APPROVALS

- Approved for transport by air. D.O.T., I.A.T.A., F.A.A. • and C.A.B. certified
- U.L recognized •
- ISO9001:2015 Quality management systems •

PERFORMANCE SPECIFICATIONS

Nominal Voltage	2 volts
Nominal Capacity 20-hr. (26.5A to 1.80 volts) 10-hr. (50.0A to 1.80 volts) 5-hr. (87.5A to 1.75 volts) 1-hr. (306.7 A to 1.60 volts)	530.0 AH 500.0 AH 437.5 AH 306.7 AH
Approximate Weight	66.1 lbs. (30.0 kg)
Internal Resistance (approx.)	0.60 milliohms
Max Short-Duration Discharge Current (5 Sec.)	4000A

Shelf Life

PG 2V series batteries may be stored for up to 6 months at 25C (77F) and then a freshening charge is required. For higher temperatures the time interval will be shorter.

Operating Temperature Range

Charge Discharge

Case

-4°F (-20°C) to 104°F (40°C) 5°F (-15°C) to 122°F (50°C)

Flame Retardant ABS Plastic UL94:V-0

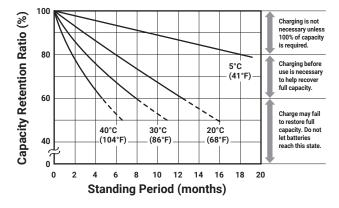
power-sonic.com



PG-2V500 FR2V 530.0 AH @ 20-hr.

Rechargeable Sealed Lead Acid Battery PG 2V – High Capacity Long Life Series

GENERAL RELATION OF CAPACITY VS. STORAGE TIME



CHARGERS

Power Sonic offers a wide range of chargers suitable for batteries with a variety of capacities.

Please refer to our website for more information on our switch mode and transformer type chargers.

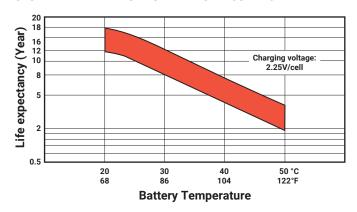
Please contact our technical department for advice if you have difficulty in locating a suitable charger.

FURTHER INFORMATION

Please refer to our website **www.power-sonic.com** for a complete range of useful downloads, such as product catalogs, material safety data sheets (MSDS), ISO certification, etc.



CYCLE LIFE IN RELATION TO DEPTH OF DISCHARGE



CHARGING

Cycle Applications: Apply constant voltage charge at 2.40V~2.50V at 25°C. Initial charging current should be set at less than 150 Amps. Switch to float charge to avoid overcharging.

"Float" or "Stand-By" Service: Apply constant voltage charge of 2.23V~2.27V at 25°C. Initial charging current should be set at less than 150 Amps. When held at this voltage, the battery will seek its own current level and maintain itself in a fully charged condition.

Temperature Compensation: Charging Voltage for both Cyclic and Standby applications should be regulated in relation to ambient temperature. As temperature rises charging voltage should be reduced to prevent overcharge and increased as temperature falls to avoid undercharge.

For further charging information including temperature compensation factors, see Power Sonic Technical Manual/ Power Sonic Charger specifications.

APPLICATIONS

A whole range of CYCLIC applications including but not limited to:

- TelecommunicationsEmergency Lighting

UPS

Solar • Utility

POWER-SONIC EMEA

GLOBAL HEADQUARTERS (USA AND INTERNATIONAL EXCLUDING EMEA)

Power-Sonic Corporation 365 Cabela Dr Suite 300, Reno, Nevada 89439 USA T: +1 775 824 6500 E: customer-service@power-sonic.com (EMEA - EUROPE, MIDDLE EAST AND AFRICA) Smitspol 4, 3861 RS Nijkerk, The Netherlands T NL: + 31 33 7410 700 T UK: + 44 1268 560 686

Wind

T FR: + 33 344 32 18 17 **E:** salesEMEA@power-sonic.com

To ensure safe and efficient operation always refer to the latest edition of our Technical Manual, as published on our website. © 2018. Power-Sonic Corporation. All rights reserved. All trademarks are the property of their respective owners. All data subject to change without notice. E&0.E