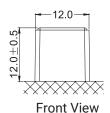


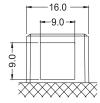


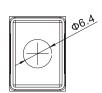
SCB14L-B2 190 CCA 12V 14AH @ 10-hr.

Conventional Lead Acid Powersport Battery Super Sport Series

TERMINALS: (mm)







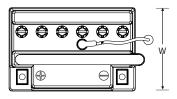
Side View Top View

SPORT HIGH PERFORMANCE CONVENTIONAL BATTERY

FEATURES

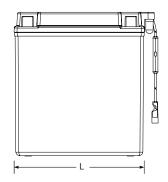
- High performance conventional lead acid battery
- Engineered to protect against corrosion and withstand vibration
- Dry pre-charged battery construction
- · Delivers high cranking power
- Acid pack and vent tube included for initial filling
- · Long shelf life, with no need to recharge before initial filling
- · Suitable for all weather conditions
- Requires ongoing maintenance

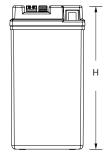
DIMENSIONS: inch (mm)



L: 5.28 (134) W: 3.50 (89) H: 6.54 (166)

Tolerances are +/- 0.04 in. (+/- 1mm) and +/- 0.08 in. (+/- 2mm) for height dimensions. All data subject to change without notice.





GLOBAL HEADQUARTERS (USA AND INTERNATIONAL EXCLUDING EMEA)

Power-Sonic Corporation

365 Cabela Dr Suite 300, Reno, Nevada 89523 USA

T: +1 619 661 2020

E: customer-service@power-sonic.com

POWER-SONIC EMEA

(EMEA – EUROPE, MIDDLE EAST AND AFRICA)

Smitspol 4, 3861 RS Nijkerk, The Netherlands

T NL: + 31 33 7410 700 T UK: + 44 1268 560 686 T FR: + 33 344 32 18 17

E: salesEMEA@power-sonic.com

PERFORMANCE SPECIFICATIONS

12 volts
14.00 AH 11.48 AH 9.80 AH 8.40 AH 7.56 AH
190
221
9.79 lbs. (4.44 kg) 2.58 lbs. (1.17 kg)
Approximately 3% per month
106% 100% 86% 65%
ABS Plastic
Please contact Power Sonic







Conventional Lead Acid Powersport Battery Super Sport Series



CHARGING

Constant Voltage Charge: Apply constant voltage charge at 14.4 V - 15.0 V at 77°F (25°C). Initial charging current should be set at less than 4.2 Amps. Charging time 16 - 24 hours.

Constant Current Charge: Charging current 0.1C=1.4 Amps, when charging voltage up to 15.6 V, continue to charge 2 hours.

"Float" or "Stand-By" Charge: Apply constant voltage charge of 13.5 V - 13.8 V at 77°F (25°C). When held at this voltage, the battery will seek its own current level and maintain itself in a fully charged condition.

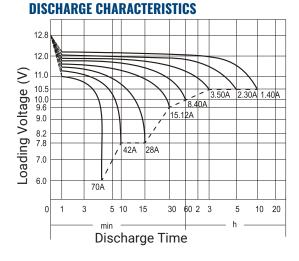
Temperature Compensation: Charging voltage should be regulated in relation to ambient temperature. As temperature rises charging voltage should be reduced to prevent overcharge and increased as temperature falls to avoid undercharge.

APPLICATIONS

Motorcycle Scooter

ATV

- Watersport
- UTV
- Lawn & Garden
- Snowmobile



For further charging information including temperature compensation factors, see Power Sonic Technical Manual/Power Sonic Charger specifications.

CHARGERS

Power Sonic offers a wide range of chargers suitable for batteries with a variety of capacities.

Please refer to our website for more information on our switch mode and transformer type chargers.

Please contact our technical department for advice if you have difficulty in locating a suitable charger.

FURTHER INFORMATION

Please refer to our website www.power-sonic.com for a complete range of useful downloads, such as product catalogs, material safety data sheets (MSDS), ISO certification, etc.

GLOBAL HEADOUARTERS (USA AND INTERNATIONAL EXCLUDING EMEA)

Power-Sonic Corporation 365 Cabela Dr Suite 300, Reno, Nevada 89523 USA

T: +1 619 661 2020

E: customer-service@power-sonic.com

POWER-SONIC EMEA

(EMEA - EUROPE, MIDDLE EAST AND AFRICA)

Smitspol 4, 3861 RS Nijkerk, The Netherlands

T NL: + 31 33 7410 700 TUK: +44 1268 560 686 TFR: +33 344 32 18 17

E: salesEMEA@power-sonic.com