



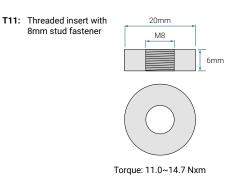




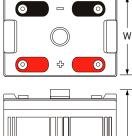
PG-2V480 2V 480.0 AH @ 20-hr. 2V 450.0 AH @ 10-hr.

Rechargeable Sealed Lead Acid Battery PG 2V – High Capacity Long Life Series

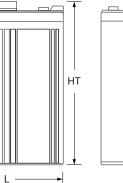
TERMINALS: (mm)



DIMENSIONS: inch (mm)



L: 6.88 (175) W: 8.26 (210) H: 12.99 (330) HT: 13.77 (350) Tolerances are +/- 0.04 in. (+/- 1mm) and +/- 0.08 in. (+/- 2mm) for height dimensions. All data subject to change without notice.



CORPORATE HEADQUARTERS (USA AND INTERNATIONAL EXCLUDING EMEA)

Power-Sonic Corporation 7550 Panasonic Way, San Diego, California 92154

- T: +1 (619) 661 2020
- F: +1 (619) 661 3650
- E: customer-service@power-sonic.com
- **POWER-SONIC EUROPE LIMITED** (EMEA - EUROPE, MIDDLE EAST AND AFRICA)

Н

- 3 Buckingham Square, Hurricane Way, Wickford, Essex SS11 8YQ
- T: +44 (0)1268 560686
- F: +44 (0)1268 560902
- E: salesEMEA@power-sonic.com

To ensure safe and efficient operation always refer to the latest edition of our Technical Manual, as published on our website © 2019. Power-Sonic Corporation. All rights reserved. All trademarks are the property of their respective owners All data subject to change without notice. E&O.E

FEATURES

- Absorbent Glass Mat (AGM) technology for superior performance
- Wide capacity range ideal for large capacity . off-grid systems
- Superb high-rate discharge characteristics ensures reliable performance in UPS and telecom applications
- Proven valve regulated technology that guarantees safe operation without maintenance
- Rugged impact resistant ABS case and cover (available to UL94:V-0)
- Thick plate design and efficient gas recombination yield a design life of up to 15 years
- Excellent recovery from over discharge situations

APPROVALS

- Approved for transport by air. D.O.T., I.A.T.A., F.A.A. and C.A.B. certified
- U.L recognized
- ISO9001:2015 Quality management systems •

PERFORMANCE SPECIFICATIONS

Nominal Voltage	2 volts (1 cell)
Nominal Capacity 20-hr. (24.0A to 1.80 volts) 10-hr. (45.0A to 1.80 volts) 5-hr. (79.9A to 1.75 volts) 1-hr. (270.3A to 1.60 volts)	480.0 AH 450.0 AH 399.5 AH 270.3 AH
Approximate Weight	58.0 lbs. (26.3 kg)
Internal Resistance (approx.)	0.65 milliohms
Shelf Life (% of nominal capacity at 68°F (20°C) 1 Month 3 Month 6 Month	97% 91% 83%
Operating Temperature Range Charge Discharge	5°F (-15°C) to 122°F (50°C) -4°F (-20°C) to 140°F (60°C)
Case	ABS Plastic

power-sonic.com



CYCLE LIFE IN RELATION TO DEPTH OF DISCHARGE

30

Cycle Applications: Apply constant voltage charge at

Initial charging current should be set at less than 0.25C

"Float" or "Stand-By" Service: Apply constant voltage

charge of 2.25v/c - 2.30v/c (13.5 to 13.8 volts for 12v

Monobloc at 20°C. When held at this voltage, the battery will seek its own current level and maintain itself in a fully

Temperature Compensation: Charging Voltage for both

Amps. Switch to float charge to avoid overcharging.

2.35v/c - 2.45v/c (14.1 - 14.7v for 12v Monobloc) at 20°C.

40

104

Battery Temperature

18

16 12

10

8

5

2

0.5

CHARGING

20

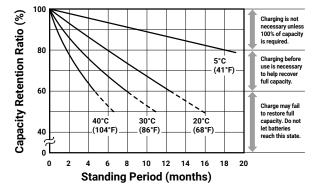
68

Life expectancy (Year)

PG-2V480 2V 480.0 AH @ 20-hr. 2V 450.0 AH @ 10-hr.

Rechargeable Sealed Lead Acid Battery PG 2V – High Capacity Long Life Series

GENERAL RELATION OF CAPACITY VS. STORAGE TIME



CHARGERS

Power Sonic offers a wide range of chargers suitable for batteries with a variety of capacities.

Please refer to our website for more information on our switch mode and transformer type chargers.

Please contact our technical department for advice if you have difficulty in locating a suitable charger.

FURTHER INFORMATION

Please refer to our website www.power-sonic.com for a complete range of useful downloads, such as product catalogs, material safety data sheets (MSDS), ISO certification, etc.

Cyclic and Standby applications should be regulated in relation to ambient temperature. As temperature rises charging voltage should be reduced to prevent overcharge and increased as temperature falls to avoid undercharge. For further charging information including temperature compensation factors, see Power Sonic Technical Manual/

Charging voltage: 2.25V/cell

50 °C

122°F

APPLICATIONS

charged condition.

A whole range of CYCLIC applications including but not limited to:

- Telecommunications
- Emergency Lighting

Power Sonic Charger specifications.

 UPS Wind Solar Utility •

CORPORATE HEADQUARTERS (USA AND INTERNATIONAL EXCLUDING EMEA)

Power-Sonic Corporation 7550 Panasonic Way, San Diego, California 92154 T: +1 (619) 661 2020

- F: +1 (619) 661 3650
- E: customer-service@power-sonic.com

(EMEA - EUROPE, MIDDLE EAST AND AFRICA) 3 Buckingham Square, Hurricane Way, Wickford, Essex SS11 8YQ

To ensure safe and efficient operation always refer to the latest edition of our Technical Manual, as published on our website © 2019. Power-Sonic Corporation. All rights reserved. All trademarks are the property of their respective owners All data subject to change without notice. E&O.E

POWER-SONIC EUROPE LIMITED

T: +44 (0)1268 560686 F: +44 (0)1268 560902

E: salesEMEA@power-sonic.com

power-sonic.com

POWERPSSO