



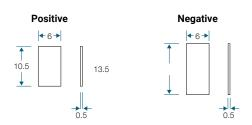




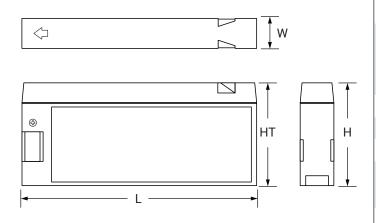
Rechargeable Sealed Lead Acid Battery PS – General Purpose Series

TERMINALS: (mm)

Pressure Contacts:



DIMENSIONS: inch (mm)



L: 7.17 (182) W: 0.94 (24) H: 2.40 (61) HT: 2.40 (61) Tolerances are +/- 0.04 in. (+/- 1mm) and +/- 0.08 in. (+/- 2mm) for height dimensions. All data subject to change without notice.

GLOBAL HEADQUARTERS (USA AND INTERNATIONAL EXCLUDING EMEA)

Power-Sonic Corporation 365 Cabela Dr Suite 300, Reno, Nevada 89439 USA T: +1 775 824 6500 E: customer-service@power-sonic

 T:
 +1 775 824 6500
 T FR:
 + 33 344 32 18 17

 E:
 customer-service@power-sonic.com
 E:
 salesEMEA@power-sonic.com

To ensure safe and efficient operation always refer to the latest edition of our Technical Manual, as published on our website. © 2018. Power-Sonic Corporation. All rights reserved. All trademarks are the property of their respective owners. All data subject to change without notice. E&O.E

POWER-SONIC EMEA

T NL: + 31 33 7410 700

TUK: +44 1268 560 686

The Netherlands

Smitspol 4, 3861 RS Nijkerk,

(EMEA – EUROPE, MIDDLE EAST AND AFRICA)



- Absorbent Glass Mat (AGM) technology for superior performance
- Valve regulated, maintenance free spill proof construction
- Power/volume ratio yielding excellent energy density
- Rugged vibration and impact resistant ABS case and cover
- Gas recombination technology
- 5 year design life

APPROVALS

- Approved for transport by air. D.O.T., I.A.T.A., F.A.A. and C.A.B. certified
- U.L. recognized
- ISO9001:2015 Quality management systems

PERFORMANCE SPECIFICATIONS

Nominal Voltage	12 volts (6 cells)
Nominal Capacity 20-hr. (0.090A,1.75V/cell 10-hr. (0.170A,1.75V/cell) 5-hr. (0.31A,1.75V/cell) 1-hr. (1.28A,1.60V/cell)	2.10 AH 1.70 AH 1.55 AH 1.28 AH
Approximate Weight	1.50 lbs. (0.68 kg)
Internal Resistance (approx.)	80mΩ
Max Short-Duration Discharge Current (5 Sec.)	31.5A
Shelf Life PS series batteries may be stored for up to 6 months at 250 C(770F) and then a	

PS series batteries may be stored for up to 6 months at 250 C(770F) and then a freshening charge is required. For higher temperatures the time interval will be shorter.

Operating Temperature Range Charge Discharge	-4°F (-20°C) to 104°F (40°C) 5°F (-15°C) to 122°F (50°C)
Case	ABS Plastic

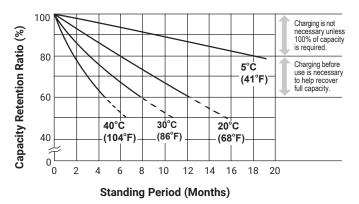
power-sonic.com



PS-1223 12V 2.10 AH @ 20-hr. 12V 1.70 AH @ 10-hr.

Rechargeable Sealed Lead Acid Battery PS – General Purpose Series

SHELF LIFE & STORAGE



CHARGING

Cycle Applications: Apply constant voltage charge at 14.4V~15.0V at 25°C (77°F). Initial charging current should be set at less than 0.63A. Switch to float charge to avoid overcharging.

"Float" or "Stand-By" Service: AApply constant voltage charge at 13.5V~13.8V at 25°C (77°F). Initial charging current should be set at less than 0.63A. When held at this voltage, the battery will seek its own current level and maintain itself in a fully charged condition.

Temperature Compensation: Charging Voltage for both Cyclic and Standby applications should be regulated in relation to ambient temperature. As temperature rises charging voltage should be reduced to prevent overcharge and increased as temperature falls to avoid undercharge.

For further charging information including temperature compensation factors, see Power Sonic Technical Manual/ Power Sonic Charger specifications.

APPLICATIONS

- General purpose
- Emergency lighting
- Medical
- Fire and security

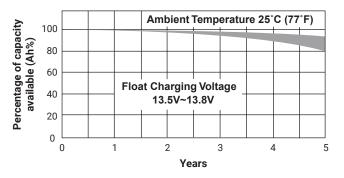
GLOBAL HEADQUARTERS (USA AND INTERNATIONAL EXCLUDING EMEA)

Power-Sonic Corporation 365 Cabela Dr Suite 300, Reno, Nevada 89439 USA T: +1 775 824 6500 E: customer-service@power-sonic.com **POWER-SONIC EMEA** (EMEA – EUROPE, MIDDLE EAST AND AFRICA) Smitspol 4, 3861 RS Nijkerk,

The Netherlands T NL: + 31 33 7410 700 T UK: + 44 1268 560 686 T FR: + 33 344 32 18 17 E: salesEMEA@power-sonic.com

To ensure safe and efficient operation always refer to the latest edition of our Technical Manual, as published on our website. © 2018, Power-Sonic Corporation. All rights reserved. All trademarks are the property of their respective owners. All data subject to change without notice. E&D.E

LIFE CHARACTERISTICS IN STAND-BY USE



CHARGERS

Power Sonic offers a wide range of chargers suitable for batteries with a variety of capacities.

Please refer to our website for more information on our switch mode and transformer type chargers.

Please contact our technical department for advice if you have difficulty in locating a suitable charger.

FURTHER INFORMATION

Please refer to our website **www.power-sonic.com** for a complete range of useful downloads, such as product catalogs, material safety data sheets (MSDS), ISO certification, etc.

